

### **Table of Contents**

C	omn	non	Core	State	Stand	lard	9
S	OIIIII	1011	COIE	Jiule	Jiuliu	ulu	b

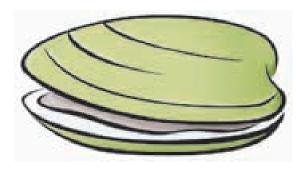
Words with Short Vowels	4	RF.2.3.a; RF.2.4.a-c
Words with Long Vowels	10	RF.2.3.a; RF.2.4.a-c
Words with Vowel Teams	16	RF.2.3.b; RF.2.4.a-c
Words with Two Syllables	22	RF.2.3.c; RF.2.4.a–c
Irregular Word Sounds	28	RF.2.3.e; RF.2.4.a-c
Prefixes	34	RF.2.3.d; RF.2.4.a-c; L.2.4.b
Suffixes	40	RF.2.3.d; RF.2.4.a-c; L.2.4.c
Words with Silent Letters	46	RF.2.3.f; RF.2.4.a-c; L.2.2.d, e
	52	
ames	56	
	Words with Long Vowels  Words with Vowel Teams  Words with Two Syllables  Irregular Word Sounds  Prefixes  Suffixes  Words with Silent Letters	Words with Short Vowels

### Lesson 1 Words with Short Vowels

#### Get the Idea

A vowel usually makes the **short vowel sound** if there is one vowel in a short word. Short vowels can be spelled <u>a</u>, <u>e</u>, <u>i</u>, <u>o</u>, or <u>u</u>.

a clam



e belt



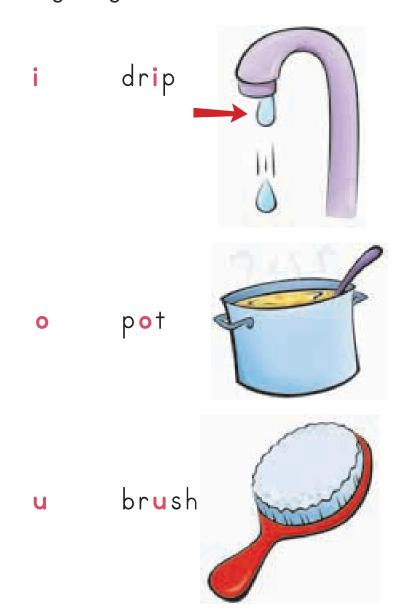
Circle the words with short vowel sounds.

crash cave flame flash

shell cheek chest keep

**6** 

A short vowel word can be spelled with **consonants** at the beginning and end of the word. The vowel can be in the middle.



Circle the words with short vowel sounds.

fill file flock code flute crust thin clog

#### **Think About It**

★ Say each word. Listen to the vowel sound.

Draw a line from the short vowel to the matching picture.

a



e



Ĭ



0



U



★ Say each word. Listen to the sound between consonants. Circle the words with a short vowel sound.



sock



clap



grapes



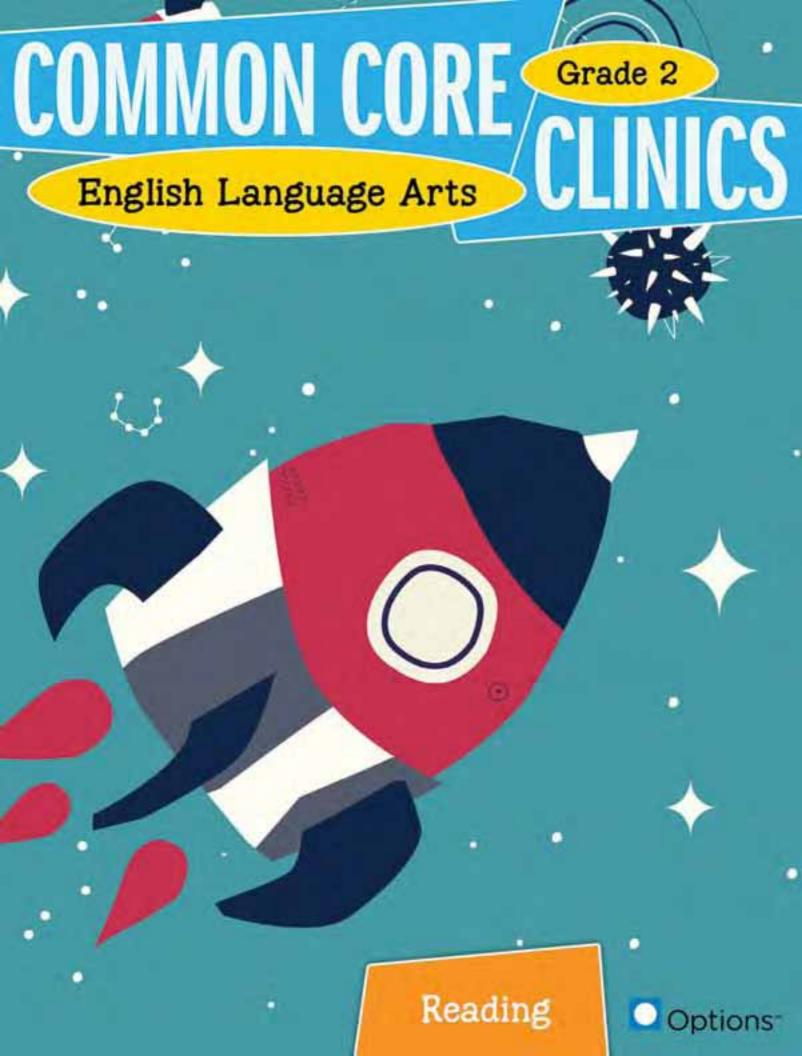
bone



plum



desk



## **Table of Contents**

				Common Core State Standards
Lesson	I	Ask and Answer Questions	. 4	RL.2.I, RL.2.IO, RI.2.I, RI.2.IO, RF.2.4.a-c
Lesson	2	Characters	10	RL.2.3, RL.2.10, RF.2.4.a–c
Lesson	3	Point of View	16	RL.2.6, RL.2.10, RF.2.4.α–c
Lesson	4	Stories with Lessons	22	RL.2.2, RL.2.5, RL.2.10, RF.2.4.a-c
Lesson	5	Rhythm	28	RL.2.4, RL.2.10, RF.2.4.a-c
Lesson	6	Main Idea	34	RI.2.2, RI.2.10, RF.2.4.a-c
Lesson	7	Series of Events	40	RI.2.3, RI.2.10, RF.2.4.a-c
Lesson	8	Passage Features	46	RI.2.5, RI.2.10, RF.2.4.a-c
Lesson	9	Images	52	RL.2.7, RL.2.10, RI.2.7, RI.2.10, RF.2.4.a-
Lesson	10	Author's Purpose	58	RI.2.4, RI.2.6, RI.2.8, RI.2.10, RF.2.4.α-c
Lesson	II	Compare and Contrast Fiction	64	RL.2.9, RL.2.10, RF.2.4.a-c
Lesson	12	Compare and Contrast Nonfiction	70	RI.2.9, RI.2.10, RF.2.4.α-c
Classa			7/	

### Lesson 1 Ask and Answer Questions

#### Get the Idea

You can better understand a story or passage if you ask yourself questions before and during reading. Ask and answer questions that begin with who, what, where, when, why, and how.

Read this story.

"Please sit on the rug and read your books," Ms. Murray said. Tito sat quietly. But Li started whispering to Beth and Rodney.



Here is a question you can ask about the story.

Who is in the story?

Circle the names you see in the story.

Then Li made funny faces. The other kids laughed. Finally, Li had to sit with Ms. Murray.



Why did Li have to sit with Ms. Murray?

-----

#### Think About It

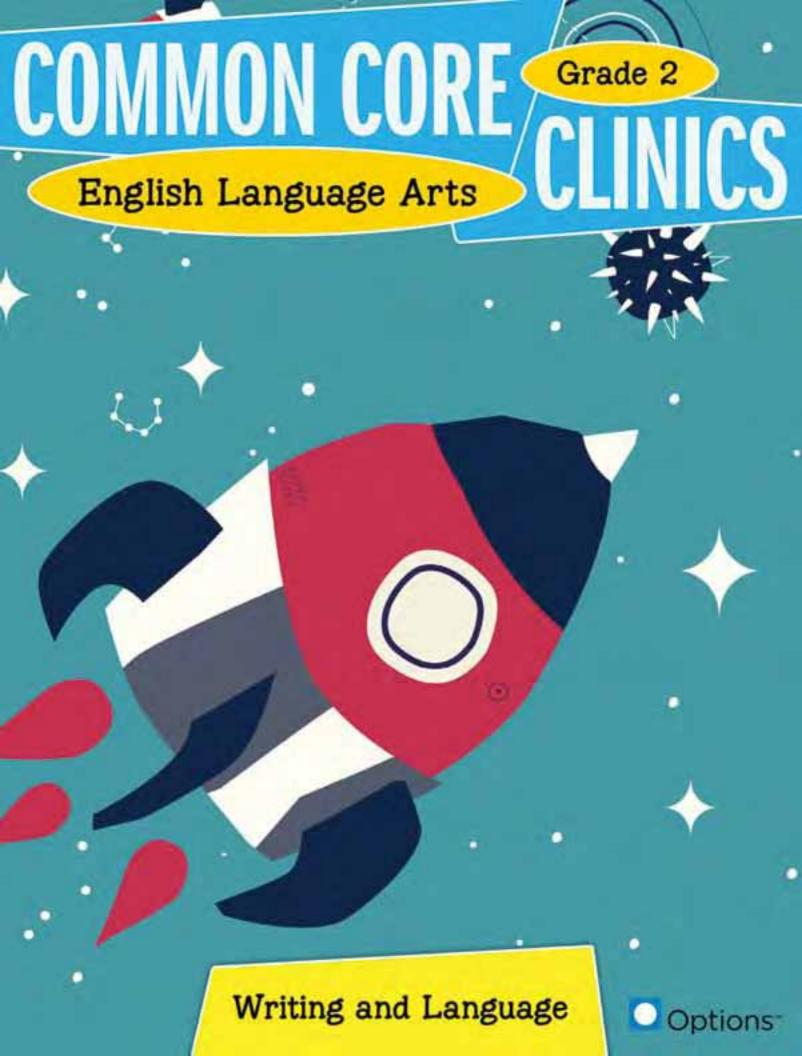
Read the passage. Answer the questions on the next page.

#### A Zebra's Stripes

Zebras have black and white stripes. Their stripes help them blend into the grass. This helps them hide from other animals that may want to eat them. Mother zebras keep their babies near. They teach the babies how to hide in the grass.



<ul><li>★ You can ask who, what, where, when, why, and how before and during reading.</li><li>What is the passage about? Circle the answer.</li></ul>		
Zebras and their stripes		
Zebras and their food		
Zebras and their homes		
How do a zebra's stripes help to keep it safe?		
How do a zebra's stripes help to keep it safe?		
How do a zebra's stripes help to keep it safe?		
How do a zebra's stripes help to keep it safe?		
How do a zebra's stripes help to keep it safe?		



## **Table of Contents**

Vriting		Common Core State Standards
Write an Opinion	4	
Write Facts	10	W.2.2, W.2.5, W.2.6
Write a Story	16	W.2.3, W.2.5, W.2.6
anguage		
Nouns	22	L.2.I.a, b
Compound Words	28	L.2.4.d
Pronouns	34	L.2.I.c
Past-Tense Verbs	40	L.2.1.d
Adjectives and Adverbs	46	L.2.I.e, L.2.6
Sentences	52	L.2.I.f
Capitals	58	L.2.2.a
Punctuation	64	L.2.2.b-c
Find Word Meanings	70	L.2.4.a, e
Uses of English	76	L.2.3.a, L.2.5.a, b
	82	
	Write Facts Write a Story  anguage Nouns Compound Words Pronouns Past-Tense Verbs Adjectives and Adverbs Sentences Capitals Punctuation Find Word Meanings Uses of English	Write an Opinion


### Lesson 1 Write an Opinion

#### Get the Idea

When you write an **opinion** piece, you tell what you think, feel, or believe about a topic. Always state your opinion first. Then give reasons that support your opinion. Use linking words, such as <u>and</u>, <u>because</u>, and <u>also</u> to connect your opinion and your reasons. A book review is an example of an opinion piece.

Read this book review.

New Zoo is a great book because it is about animals that talk. Also, the plot is full of surprises. An ape and a bird become friends!



Dupl
icatin
g any
part
of this
book
<u>s</u>
proh
ibited
by lav
≥

The book review is about a book called <u>New Zoo</u> . The author of the book review likes the book.		
Add a sentence to the book review. Give another reason to like the book.		


#### Think About It

Read the passage. Then answer the questions on the next page.

#### **More Recess!**

I think recess should be longer. Right now, we eat lunch for twenty minutes. That leaves only fifteen minutes to play. We need more time to run around.

Recess is important because it helps kids stay fit. Also, recess helps us relax. Then we can learn better.



What is the author's opinion?
What reasons support the author's opinion?