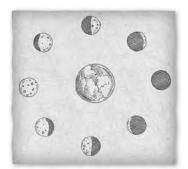
Date: _

Teacher Planning Sheet

Use the boxes below to help you organize your ideas for a lesson plan. Then use the information to help you write a paragraph that describes your lesson plan.



Topic:	
Objective: This lesson will help students	
·	

Materials Needed:
Time Needed for Lesson: min.

Introduce the Topic—List ideas that you want students to learn about the topic.

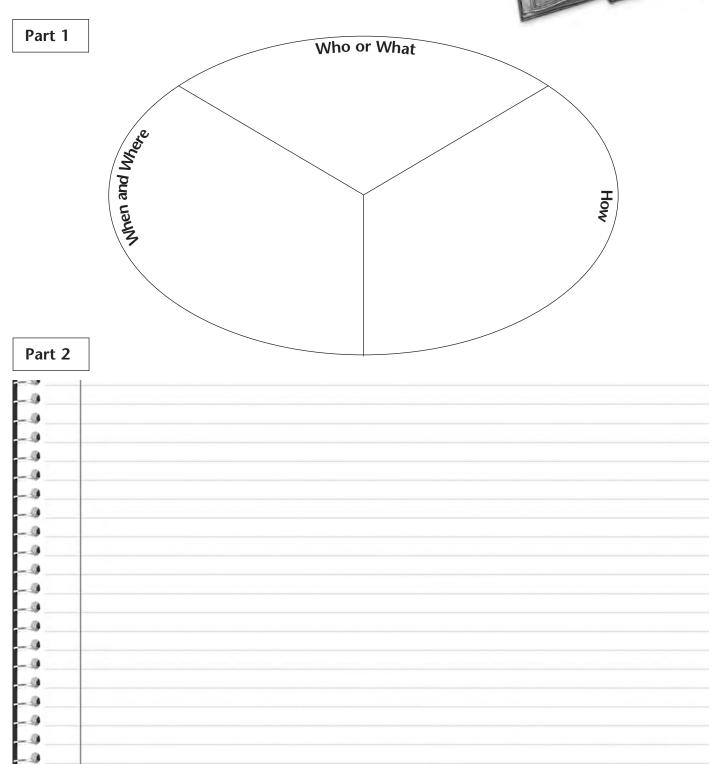
Idea 1:

Idea 2:

Procedure—Number and describe the steps you will follow to teach students about the topic.

A Travel Adventure

Imagine traveling with Marco Polo. Complete the chart to describe meeting someone or making a discovery. Then use your descriptions to write a draft of a journal entry.



Options Publishing

Name: _

The Evening Post

Use the information you write below to help you write a news story about what happened at Sky Island. Your news story should inform readers about global warming and suggest ways they can help prevent it.



Date:

Title: _____

Introduction—Write a topic sentence that states the main idea of your news story.

Topic Sentence:

Body Development—List local and worldwide effects of global warming. Then suggest ways people can prevent further global warming.


Local Effects:
1
2
Worldwide Effects:
1
2
Ways to Prevent Further Global Warming:
1
2

Conclusion—Restate the main idea of your news story.

Closing Sentence:

Enlightening Discovery

Imagine being a scientist who discovers something about light. Tell about your discovery in the boxes below. Then use the information to help you write a journal entry about your discovery.



Discovery

What did you discover?

How did you discover it?

Experimentation

How did you test your discovery to learn more about it?

Personal Feelings

How do you feel about this discovery?

Sharing Your Discovery

What will you tell others about your discovery?

Date: ____

European Castles

Use this page to organize your ideas before you write an article about medieval castles.



Title:

Introdu	uction
Include	e a topic sentence that states the main idea of your article.
Body	
-	raph 1—Describe how medieval castles were alike.
Paragr	raph 2—Describe how medieval castles were different.
Conclu	
	a the second state of second
	e the main idea of your article.
	e the main idea of your article.
	e the main idea of your article.
	e the main idea of your article.

Date: _____

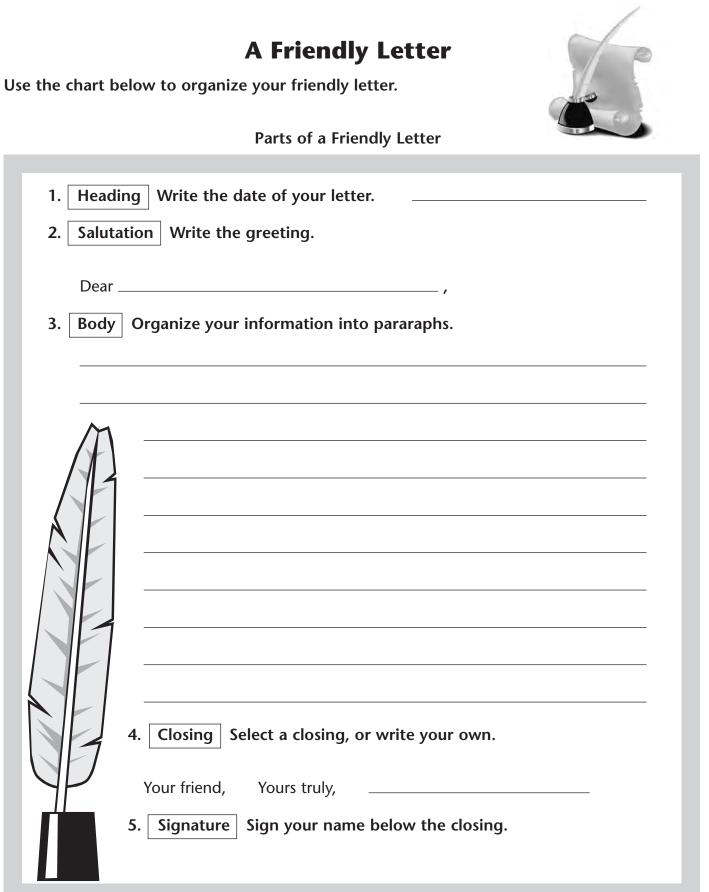
For Sale

Use your notes from page 88 to write an advertisement for your product. Remember to explain the product's purpose, how it is used, why people should buy it, its price, and where it is sold.

Product Sketch	
	THAN TO TO

© Options Publishing

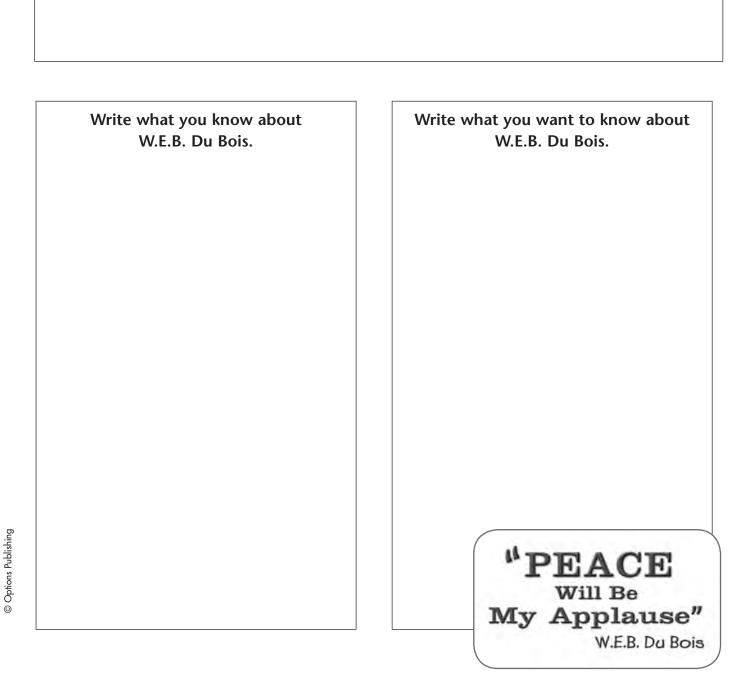
Na	me:
----	-----



Interviewing W.E.B. Du Bois

Complete the charts below. Use the information to write questions you would ask in an interview with W.E.B. Du Bois.

What do you want to accomplish with this interview? Write your objective:




Nc	me:
----	-----

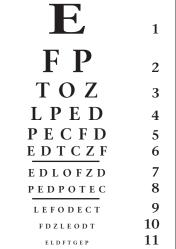
Date: _

Dear Doc

Use the charts below to organize the information that Susanna would include in a friendly letter to Dr. Kendall.

Life before my glasses:	Life after my glasses:
Parts of a Friendly Letter Checklist	





ublishing
ptions P
0

•	Rubric
	Writing

Score	Ideas	Organization	Voice	Word Choice	Sentence Fluency	Conventions
L Exceeds The Standard	 topic is clearly stated many insightful descriptive details support ideas from both selections 	 dazzling opening, well- organized middle, and strong ending ideas are quite detailed and presented in logical order 	 author's voice is clearly heard throughout writing is "alive" with the author's personality 	 includes many clearly stated descriptive words uses a variety of words in interesting ways uses figurative language 	 sentences and ideas are complete and flow smoothly throughout transitions are smooth sentences vary in type and length 	 few or no errors occur in spelling or capitalization few or no errors occur in grammar or punctuation
Meets The Standard	 topic is stated descriptive details support ideas from both selections 	 interesting beginning, middle, and ending ideas are simply stated, but well organized 	 author's voice is heard through most of the piece writing is interesting 	 includes descriptive words uses a variety of words uses some figurative language 	 most sentences and ideas are complete and flow smoothly most sentences vary in type and length 	 most words are spelled and capitalized correctly few errors occur in grammar and punctuation
Below The Standard	 topic is not clearly stated some details are unrelated to the topic 	 beginning or end is weak ideas are not clearly ordered 	 very little of the author's personality is in the piece writing is not very interesting 	 words are misused or do not give enough information the same words are used over and over again 	 some sentences are incomplete, run-on, or not connected to next sentence not much sentence variety 	 many errors occur in spelling, grammar, capitalization, and punctuation
Far Far Below The Standard	 topic is not developed few or no details are included from either selection 	 beginning or end is missing follows no logical order makes no connections 	 author's voice is not heard writing is not at all interesting 	 few words are used words are used incorrectly 	 many sentences are incomplete, run-on, or not connected to next sentence no sentence variety 	 errors prevent the reader from understanding the piece
0	 no writing was done or writing did not fit the topic 	 no writing was done or writing did not fit the topic 	 no writing was done or writing did not fit the topic 	 no writing was done or writing did not fit the topic 	 no writing was done or writing did not fit the topic 	 no writing was done or writing did not fit the topic

Name: _

Plan Your Research

Plan Your Research	
that you would like to know i	n your research. First, list some key words or ideas more about. Then write some questions you have Jse your work to help you begin your final project.
Key Word or Idea	Questions I Have About the Word or Idea
1.	
2.	
3.	
4.	
5.	

Date:

Writing Checklist

Use the checklist to help you prepare the written part of your final project.

Project Title _____

Does the writing	Yes	No
begin in an interesting way?		
include three parts: an introduction, development, and a conclusion?		
give examples and definitions?		
give supporting facts and details?		
connect ideas and make sense?		
include information from more than one source?		
tell what sources were used?		
use correct grammar, spelling, and punctuation?		

No	me:
----	-----

Graphic Display Checklists

Use the checklists to help you prepare the graphic display for your final project.

Project Title _____

Is the graphic display	Yes	No
important?		
correct?		
labeled clearly?		
arranged in an interesting way?		
neat and colorful?		

Does the graphic display	Yes	No
include information from more than one source?		
make people think about the topic in a new way?		
use correct grammar, spelling, and punctuation?		

Oral Presentation Checklists

Practice giving your presentation to a family member or in front of a mirror. Use the checklists to help you evaluate your presentation.

Project Title _____

Does the presentation	Yes	No
begin in an interesting way?		
include three parts: an introduction, development, and a conclusion?		
give examples and definitions?		
describe supporting facts and details clearly?		
make sense by connecting ideas and details logically?		

Do I	Yes	No
speak clearly and slowly?		
speak loudly enough for everyone to hear?		
use gestures and make eye contact with my audience?		
use notes or graphic displays in an organized way?		