Word Card Name:	
Word:	
What it means:	Draw a picture.
>	
Word Card Name:	

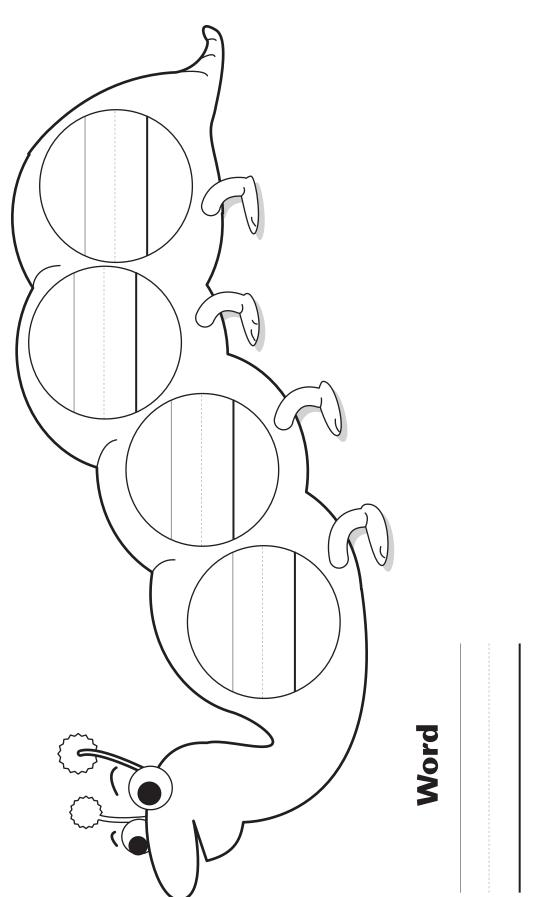
Word Card Name:	
Word:	
What it means:	Draw a picture.

Name:	Date:
Word S	Strip
<u> </u>	
<u>0~11</u>	
©-iT	

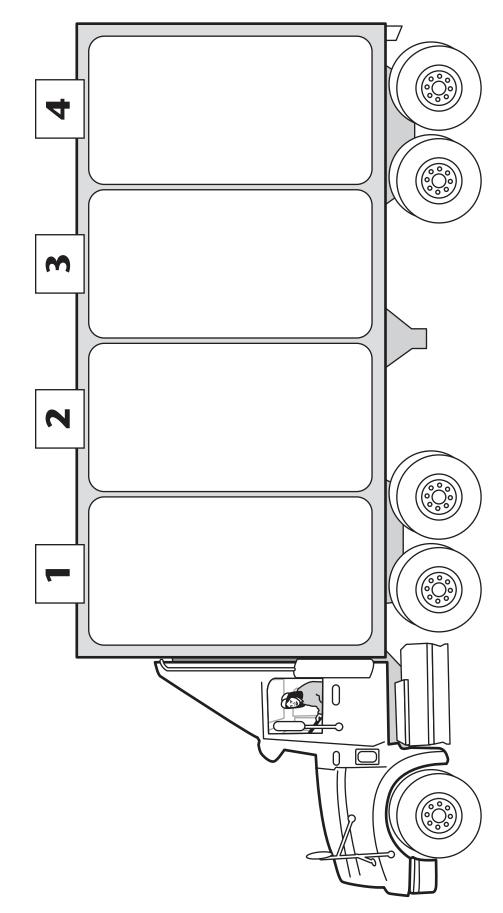
Date: _____


Word Worm

Write a word. Then write words that tell about the word.



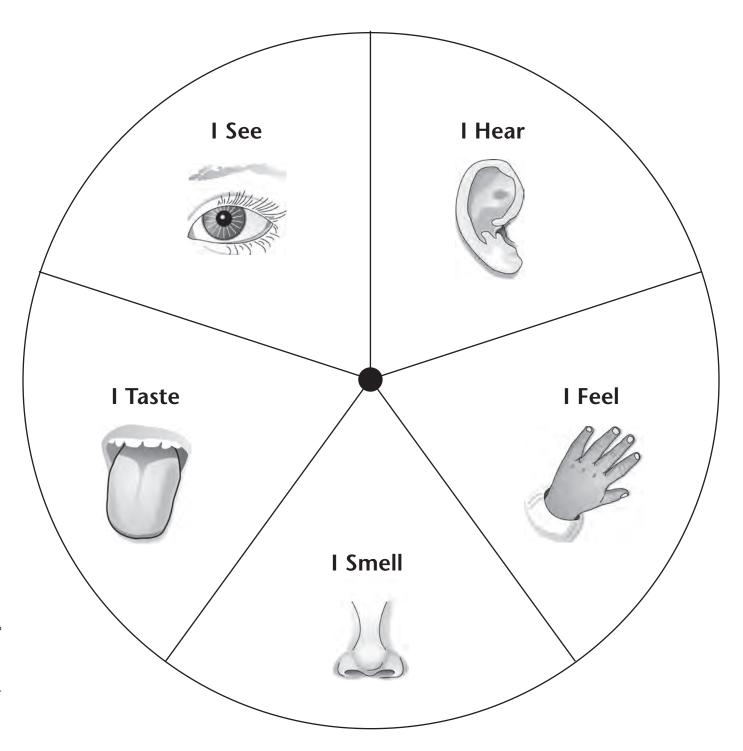
Retell a Story Draw pictures to tell the story again.





Sense Wheel

Use your pencil to hold one end of a paper clip on the black dot. Spin the paper clip. Finish the sentence where the paper clip stops.



Name: [Date:
---------	-------

Summary Cube

Get help to cut out the shape. Fold the shape to make a cube. Tape the cube together. Toss the cube to practice retelling stories you read.

	fold	
plof	woH	fold
Who	What	Where
fold	When	fold
	Why	

Vame:	Date:
-------	-------

K-W-L Chart		
K What I Know	W What I Want To Know	L What I Learned

Writing Rubric

Use this rubric to check your writing. Give yourself points.

3	I did my best work.
2	I did good work.
1	I can do better next time.

Write	your po	ints.

Name:	Date:		
Make a Plan			
I will write about	·		
I will draw or mak	e		
Wh	at I Want to Know		
Wh	at I Want to Know		
Wh	at I Want to Know		
Wh	at I Want to Know		
Wh	at I Want to Know		
Wh	at I Want to Know		
Wh	at I Want to Know		

Vame:	Date:
101110:	Daic.

Checklist

Use this list to help you with your project.



Checklist	Yes	No
My Writing		
Do I have lots of good ideas?		
Are my ideas in order?		
Does my writing have a beginning, a middle, and an end?		
Do I use lots of interesting words?		
Did I spell my words correctly?		
My Art		
Is it neat?		
Is it colorful?		
Does it go with my writing?		
My Presentation		
Do I speak so everyone can hear?		
Have I practiced more than once?		